

**SOHO**<sub>®</sub>

#### **Features**

- Vitreous china
- Wall-mount
- Single center hole
- With overflow
- Drilled for concealed arm carrier
- Optional soap dispenser hole on left (-L) or right (-R)
- 20" (508 mm) x 18" (457 mm)

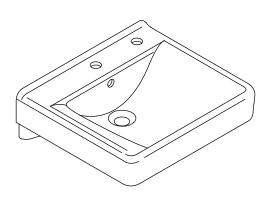
# **Codes/Standards Applicable**

Specified model meets or exceeds the following:

- ADA
- ICC/ANSI A117.1
- CSA B651
- OBC
- ASME A112.19.2/CSA B45.1

# **WALL-MOUNT BATHROOM SINK** K-2084

**CSA B651 OBC ADA** 



#### Colors/Finishes

- 0: White
- Other: Refer to Price Book for additional colors/finishes

#### **Accessories**

- CP: Polished Chrome
- Other: Refer to Price Book for additional colors/finishes

## **Specified Model**

Model	Description	Colors/Finis	hes
K-2084	Single-hole bathroom sink less soap dispenser hole	<b>0</b>	☐ Other
K-2084-L	Single-hole bathroom sink with soap dispenser hole on left	□ 0	☐ Other
K-2084-R	Single-hole bathroom sink with soap dispenser hole on right	□ 0	☐ Other
K-2084-N	Single-hole bathroom sink less overflow	□ 0	☐ Other
K-2084-NL	Single-hole bathroom sink with soap dispenser hole on left less overflow	□ 0	☐ Other
K-2084-NR	Single-hole bathroom sink with soap dispenser hole on right less overflow	0	☐ Other

Recommended Accessories					
K-8998	Trap	□ CP	□ Other		

# **Product Specification**

The wall-mount bathroom sink shall be made of vitreous china. Bathroom sink shall be 20" (508 mm) in length, and 18" (457 mm) in width. Bathroom sink shall have single-hole drilling. Bathroom sink shall have overflow. Bathroom sink shall be drilled for concealed arm carrier. Bathroom sink shall have optional soap dispenser hole on left (-L) or right (-R). Bathroom sink shall be Kohler Model K-2084-

# **SOHO**<sub>®</sub>

### **Technical Information**

Fixture*:				
Basin area	18" (457 mm) x 13" (330			
	mm)			
Water depth	4-7/8" (124 mm)			
Drain hole	Ø 1-3/4" (44 mm)			
* Approximate measurements for comparison only.				

Spout hole	Ø 1-3/8" (35 mm)
Soap dispenser hole	Ø 1-1/4" (32 mm)

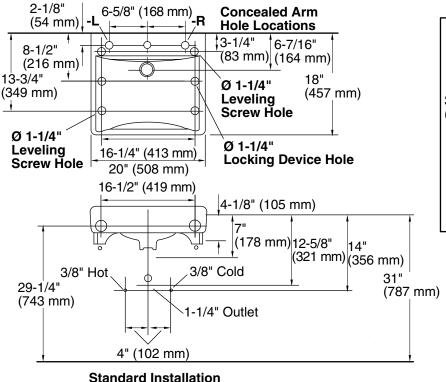
### **Installation Notes**

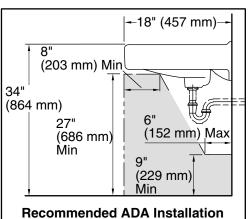
Install this product according to the installation guide.

Will comply with **ADA** when installed per Section 606 Lavatories of the Act.

Will comply with **CSA B651** when installed per Clause 4.3.3 of the standard.

Will comply with **OBC** when installed per Clause 3.8.3.11.





**Product Diagram** 

