

## **STACCATO**<sub>TM</sub>

#### **Features**

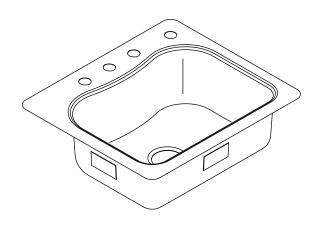
- 18-gauge stainless steel
- Top-mount
- Single compartment
- Includes installation hardware
- 4-hole (-4), 3-hole (-3), or single-hole (-1)
- 25" (635 mm) x 22" (559 mm)

## **Codes/Standards Applicable**

Specified model meets or exceeds the following:

ASME A112.19.3/CSA B45.4





#### Colors/Finishes

• NA: None applicable

#### **Accessories**

- CP: Polished Chrome NA: None applicable
- Other: Refer to Price Book for additional colors/finishes

☐ CP

## **Specified Model**

Model	Description	Co	lors/Finishes
K-3362-4	Top-mount kitchen sink – 4-hole (shown)	□ NA	
K-3362-3	Top-mount kitchen sink – 3-hole	□ NA	
K-3362-1	Top-mount kitchen sink – single-hole	□ NA	
K-3366	Hardwood cutting board	□ NA	
K-3366	Hardwood cutting board	□ NA	
K-8801	Duostrainer <sub>®</sub> sink strainer	□ CP	☐ Other
K-8803 with	Duostrainer sink strainer	□ CP	☐ Other
K-8804			
K-8813	Sink strainer	□ CP	☐ Other

## **Product Specification**

Sink strainer

The top-mount kitchen sink shall be made of 18-gauge stainless steel. Sink shall be 25" (635 mm) in length and 22" (559 mm) in width. Sink shall be a single compartment. Sink shall be 4-hole (-4), 3-hole (-3), or single-hole (-1). Sink shall include installation hardware. Sink shall be Kohler Model K-3362-\_\_\_\_-NA.

Other

K-8814

# $\textbf{STACCATO}_{\text{TM}}$

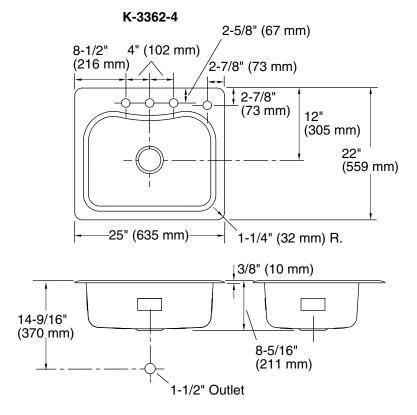
#### **Technical Information**

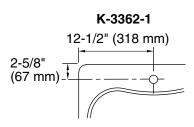
Fixture*:				
Bowl area	21-1/8" (537 mm) x 15-11/16" (398 mm)			
Water depth	8" (203 mm)			
Drain hole	Ø 3-5/8" (92 mm)			
Faucet holes	Ø 1-7/16" (37 mm)			
*Approximate measurements for comparison only.				

Included components:	
Installation hardware	1036072

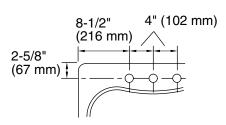
#### **Installation Notes**

Install this product according to the installation guide. Cut-out is 24-1/2" (622 mm) x 21-1/2" (546 mm) with 1" (25 mm) radius corners.





K-3362-3



**Product Diagram** 

