

SERIF_{TM}

Features

- KOHLER cast iron
- ADA compliant
- Without overflow
- Under-mount
- 20-5/8" (524 mm) x 15-1/4" (387 mm)

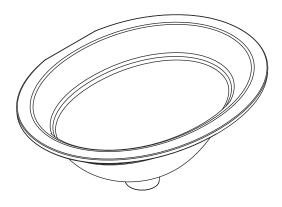
Codes/Standards Applicable

Specified model meets or exceeds the following:

- ADA
- ASME A112.19.1/CSA B45.2
- ICC/ANSI A117.1

UNDER-MOUNT BATHROOM SINK K-2824

ADA



Colors/Finishes

- 0: White
- Other: Refer to Price Book for additional colors/finishes

Accessories:

- CP: Polished Chrome
- Other: Refer to Price Book for additional colors/finishes

Specified Model

Model	Description	Colors/Finishes			
K-2824	Under-mount bathroom sink	□ 0 White	☐ Other		
Recommended Accessory					
K-9018	P-trap	□ CP	☐ Other		

Product Specification

The under-mount bathroom sink shall be 20-5/8" (524 mm) in length, and 15-1/4" (387 mm) in width. Bathroom sink shall be made of cast iron. Bathroom sink shall be ADA compliant. Bathroom sink will not have an overflow. Bathroom sink shall be Kohler Model K-2824-____.

SERIF_{TM}

Technical Information

Fixture*:	basin area	water depth		
Bathroom sink	17-3/4" (451 mm) x 12-3/4" (324 mm)	6-7/16" (164 mm)		
Drain hole Ø 1-5/8" (41 mm)				
* Approximate measurements for comparison only				

Approximate measurements for comparison only.

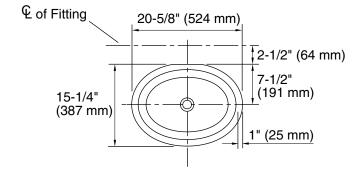
Included Components:		
Basin clamp assembly	52047	
Cut-out template	1039083-7	

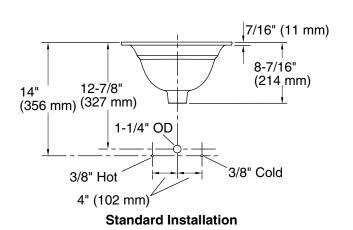
Installation Notes

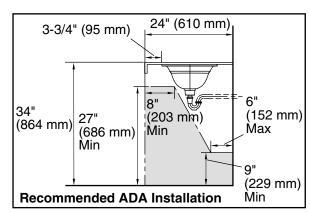
Install this product according to the installation guide.

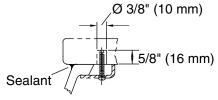
Supplied basin clamp assemblies require 1" (25 mm) minimum countertop thickness. Installer must supply anchors for thinner countertops.

NOTICE: The countertop manufacturer or cutter must use the cutout template provided with the product, or a current one provided by the Kohler Co. (call 1-800-4KOHLER). Kohler Co. is not responsible for cutout errors when the incorrect cutout template is used.

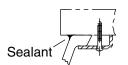








Marble Installation



Wood Installation

Product Diagram

