

MEMOIRS_®

Features

- Cast iron with Safeguard_® finish
- · Left or right drain
- 60" (152.4 cm) x 33-3/4" (85.7 cm) x 17-7/16" (44.3 cm)

BATH **K-721**

ADA CS

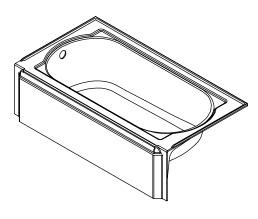
CSA B651

ОВС

Codes/Standards Applicable

Specified model meets or exceeds the following:

- ADA
- ICC/ANSI A117.1
- CSA B651
- OBC
- ASME A112.19.2/CSA B45.1
- State of Massachusetts



Colors/Finishes

- 0: White
- Other: Refer to Price Book for additional colors/finishes

Accessories

- CP: Polished Chrome
- PB: Vibrant_® Polished Brass
- Other: Refer to Price Book for additional colors/finishes

Specified Model

Model	Description	Col	Colors/Finishes		
K-721	Bath with drain at left		0)	☐ Other
K-722	Bath with drain at right		0		□ Other
Recommende	d Accessories				
K-7161-AF	Drain	□ CP		□ PB	□ Other

Product Specification

The bath shall be made of enameled cast iron with Safeguard $_{\odot}$ finish. Bath shall be 60" (152.4 cm) in length, 33-3/4" (85.7 cm) in width, and 17-7/16" (44.3 cm) in height. Bath shall have left or right outlet. Bath shall be Kohler Model K-_______.

MEMOIRS_®

Technical Information

Fixture*:					
Bathing well:					
Basin area, bottom	45" (114.3 cm) x 23" (58.4 cm)				
Basin area, top	54" (137.2 cm) x 25" (63.5 cm)				
weight	350 lbs (158.8 kg)				
To overflow:					
Water depth	11-5/8" (29.5 cm)				
Capacity	52 gal (196.8 L)				
* Approximate measurements for comparison only.					

Installation Notes

Install this product according to the installation guide.

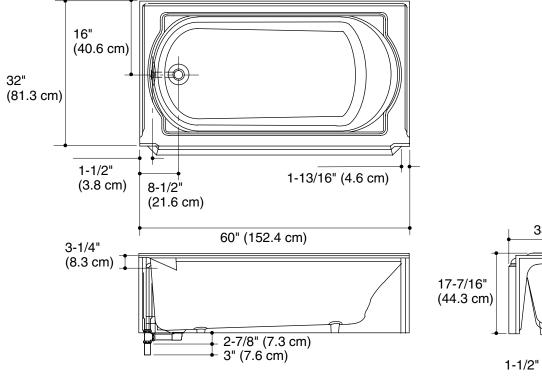
Will comply with **ADA** when installed per Section 607 Bathtubs of the Act.

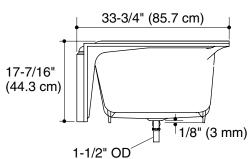
Will comply with **CSA B651** when installed per Clause 4.4.7 of the standard.

will comply with OBC when installed per Clause 3.8.3.13.

Fixture conforms to ASME Standard A112.19.1/CSA B45.2. All dimensions are nominal.

No change in measurements if connected with drain illustrated. (K-7161-AF or K-7161M-AF)





Product Diagram

