

# **WHITEHAVEN**

#### **Features**

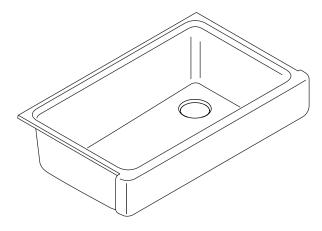
- KOHLER cast iron
- · Acid-resistant enamel finish
- Single compartment
- Undercounter
- With 6-11/16" (17 cm) self-trimming, integral apron
- Fits a standard 36" (91.4 cm) sink base cabinet
- 35-1/2" (90.2 cm) x 21-9/16" (54.8 cm)

#### **Codes/Standards Applicable**

Specified model meets or exceeds the following:

ASME A112.19.1/CSA B45.2

# UNDERCOUNTER SELF-TRIMMING APRON FRONT SINK K-6488



### Colors/Finishes

- 0: White
- Other: Refer to Price Book for additional colors/finishes

#### **Accessories**

- · CP: Polished Chrome
- ST: Stainless Steel
- Other: Refer to Price Book for additional colors/finishes

## **Specified Model**

Model	Description		Colors/Finis	hes
K-6488	Undercounter self-trimming apron front sink – short apron		□ 0	☐ Other
Recommen	ded Accessories			
K-9000	P-Trap		□ CP	
Optional Ac	ccessories			
Optional Ac K-6639	ccessories Stainless steel bottom basin rack	□ ST		

# **Product Specification**

The kitchen sink shall be made of cast iron with acid-resistant enamel finish. Sink shall be 35-1/2" (90.2 cm) in length and 21-9/16" (54.8 cm) in width. Sink shall be undercounter and single compartment with 6-11/16" (17 cm) self-trimming, integral apron. Sink shall be Kohler Model K-6488-\_\_\_\_\_.

# **WHITEHAVEN**

#### **Technical Information**

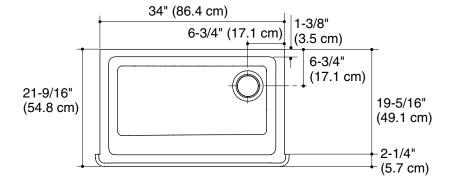
Fixture*			
Basin area	30-3/4" (78.1 cm) x 18-1/16" (45.9 cm)		
Water depth	9" (22.9 cm)		
Drain hole	3-5/8" (9.2 cm) D.		
* Approximate measurements for comparison only.			

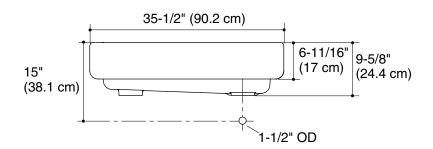
Included component:	
Countertop cut-out template	1156910-7

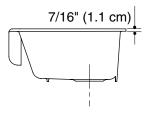
### **Installation Notes**

Install this product according to the installation guide.

IMPORTANT! The distance from the top edge of the cabinet to the top of the cabinet door must be at least 6-7/8" (17.5 cm) to install this sink.







## **Product Diagram**

