

UNDERSCORE_®

Features

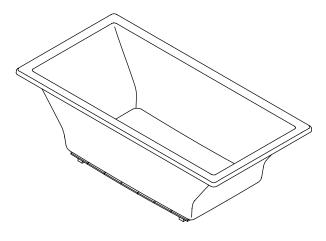
- Acrylic
- Drop-in installation
- Molded lumbar support
- Center drain
- 72" (1829 mm) x 36" (914 mm) x 23" (584 mm)

Codes/Standards Applicable

Specified model meets or exceeds the following:

- ANSI Z124.1.2
- CSA B45.0
- CSA B45.5
- ASTM E162
- ASTM E662





Colors/Finishes

- 0: White
- Other: Refer to Price Book for additional colors/finishes

Accessories

- 0: White
- CP: Polished Chrome
- PB: Vibrant_® Polished Brass
- NA: None applicable
- Other: Refer to Price Book for additional colors/finishes

Specified Model

Model	Description		Colors/Finishes	
K-1834	Drop-in bath		□ 0	□ Other
Required	Accessories			
K-7271	Clearflo slotted overflow brass bath drain OR	□ CP	□ PB	☐ Other
K-7272	Clearflo slotted overflow bath drain – PVC pipe	□ СР	□ PB	☐ Other
Optional /	Accessories			
K-593	Undermount kit		□NA	
K-1491	Pillow	□ 0		☐ Other

Product Specification

The acrylic bath shall be 72" (1829 mm) in length, 36" (914 mm) in width, and 23" (584 mm) in height. Bath shall be for drop-in installation. Bath shall have molded lumbar support and center drain. Bath shall be Kohler Model K-1834-____.

UNDERSCORE_®

Technical Information

Fixture*:					
Bathing well:	Bathing well:				
Basin area, bottom	45-3/4" (1162 mm) x 25-15/16" (659 mm)				
Basin area, top	65-3/8" (1661 mm) x 29-5/16" (745 mm)				
Weight	82 lbs (37.2 kg)				
To overflow:					
Water depth	19-7/16" (494 mm)				
Capacity	12.9 gal (427 L)				
* Approximate measurements for comparison only.					
Drop-in cut-ou	t 71-1/2" (1816 mm) x 35-1/2" (902 mm)				

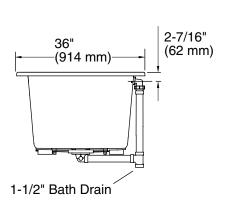
Installation Notes

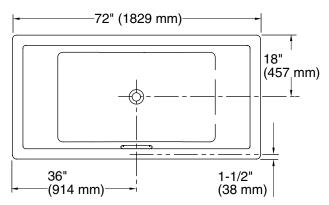
Install this product according to the installation guide.

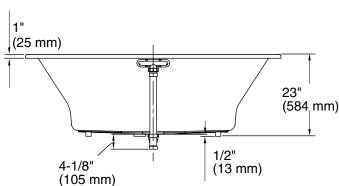
Floor support under bath must provide for a minimum of 58 lbs/square foot (285 kg/square meter) loading.

Hot water supply should be 70% of capacity or greater. Installations will vary.

No change in measurement if connected with drain illustrated. (K-7272)







Product Diagram

